VP Bank Group · 21 August 2018

Semi-annual results Analysts conference





Welcome

Fredy Vogt \cdot Chairman of the Board of Directors



Programme

- Growth Share price Rating Alfred W. Moeckli, Chief Executive Officer
- VP Bank Group 2018 semi-annual financial statement
 Siegbert Näscher, Chief Financial Officer
- Outlook Alfred W. Moeckli, Chief Executive Officer
- Questions & answers

Growth - Share price - Rating

Alfred W. Moeckli · Chief Executive Officer



Anniversary year and investment in growth


- 2018 anniversary year for several Group companies
- 30 years for VP Bank (Luxembourg) SA and 20 years for VP Fund Solutions: Commitment to Luxembourg financial centre through move to new, spacious office building with a long-term lease agreement
- 30 years for Zurich subsidiary: Move in March 2018 to a prestigious building with state-of-the-art infrastructure
- 10 years for the Singapore site: Expansion of office space in April 2018 with space for 40 additional employees
- Renovation project at the Liechtenstein head office building, creation of a flexible work environment
- «Relationship Manager Hiring»: 31 new advisors since the start of the project in 2016
- Support for the Group's growth through substantial investments

VPBANK



VP Bank (Singapore) Ltd

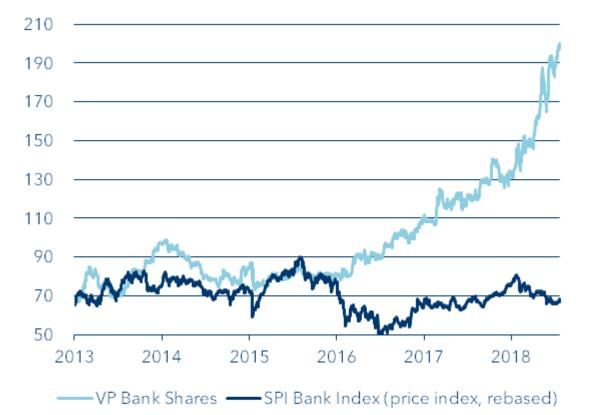
- Asia is one of the most important growth markets for private banking
- VP Bank's successful growth strategy in Asia
- As from 1 September, VP Bank will become a branch in Singapore (formerly a subsidiary)
- Merchant bank license expanded to wholesale bank license
- New name: VP Bank Ltd Singapore Branch





VP Bank share price - favourable trend

- Further strong share price gains in the first half of 2018
- Low of CHF 130.80 (January), High of CHF 194.00 (June)
- 41.95% gain in the first half of 2018 (including dividend)
- +52.77% outperformance over SIX banking index
- +50.18% outperformance over SMI



Exzellent «A» Rating from Standard & Poor's

- 17 May 2018: Standard & Poor's upgrades VP Bank's "A-" rating to "A" and assesses the outlook as "stable"
- Justifications: 2017 net new money, operating gains, strong capitalisation, substantial financial leeway enabling investments
- New rating "A/Stable/A-1"
- 9 August 2018: Confirmation of rating and outlook, publication of a detailed report






2018 semi-annual results

Siegbert Näscher · Chief Financial Officer

Overview of topics

- Profile as of 30 June 2018
- Income statement
- Balance sheet
- Client assets under management
- Segments
- Summary

VPBANK



Profile as of 30 June 2018

VP Bank in the first half of 2018

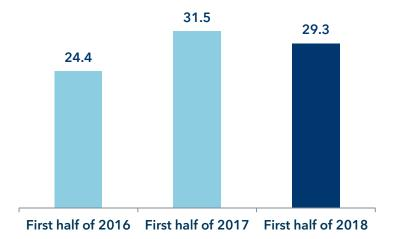
Decline in income and profit growth			
Group net income of CHF 29.3 million (-6.9%)	Lower returns from financial investments		
Cost/income ratio of 70.3% (64.6%*)	Operating expenses remain unchanged		
Good net new money performance			
Net new money of CHF 0.6 billion (1.1 billion)	Successful acquisition initiatives across all segments		
Sound balance sheet			
Tier 1 ratio of 22.6% (25.7%**)	Extremely healthy balance sheet and high level of liquid		
Standard & Poor's rating: A/Stable/A-1	assets		
	Excellent rating with a stable outlook		

* 30 June 2017. ** 31 December 2017.

Income statement

Group net income

- Slight decline in Group net income relative to the previous year
- Decline in returns from financial investments, increase in operating income



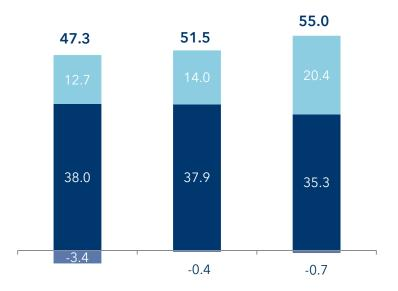
Group net income in CHF million

Income statement in CHF million

	First half of 2016	First half of 2017	First half of 2018
Operating income	129.8	151.1	147.9
Operating expenses	-101.5	-117.2	-115.5
Taxes	-3.9	-2.5	-3.1
Group net income	24.4	31.5	29.3



Interest income (in CHF million)



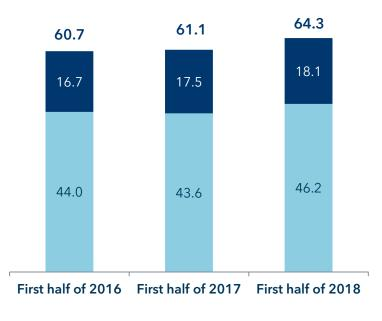
First half of 2016 First half of 2017 First half of 2018

Clients Treasury Interest rate hedging transactions

- Interest income from clients rose on the back of higher lending volumes; by contrast, the interest expense increased considerably. This was due to increased client deposit volumes and higher USD interest rates.
- The treasury result benefited from increased financial investment volumes and higher USD interest rates.



Commission business and services (in CHF million)

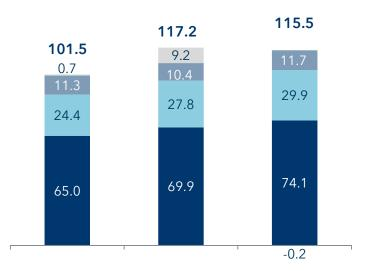


Transaction-based income
Portfolio-based income

- Transaction-based income increased as a result of higher levels of client activity and the corresponding transaction volume.
- Portfolio-based income rose further, especially as a result of increased client deposit volumes.



Operating expenses (in CHF million)



First half of 2016 First half of 2017 First half of 2018

Personnel expenseDepreciation and amortisation

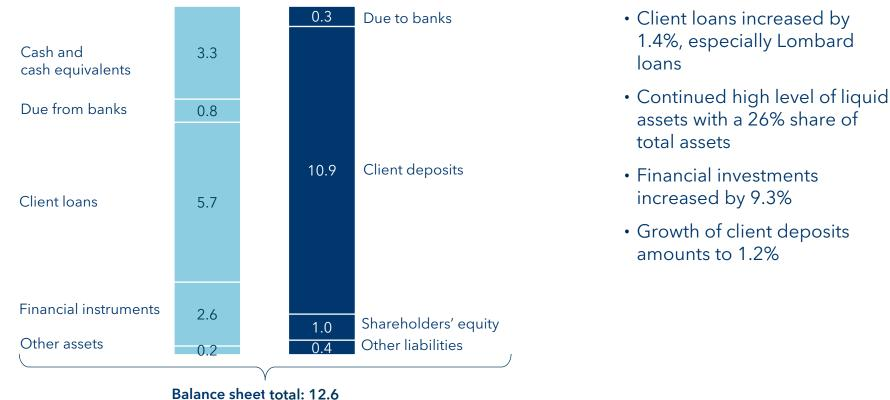
General and administrative expensesValuation adjustments

- Personnel expense increased by 6.0%. This was a result of growth initiatives which were in line with our strategy.
- In this context, there was also an overall increase of 7.6% in general and administrative expenses.
- Depreciation and amortisation increased as a result of investment activity (digitisation).
- Valuation adjustments are at a very low level again.



Balance sheet

Solid balance sheet as of 30 June 2018 (in CHF billion)





Strong balance sheet ratios

	31.12.2016	31.12.2017	30.06.2018
Balance sheet total in CHF billion	11.8	12.8	12.6
Risk-weighted assets in CHF billion	3.5	3.8	4.1
Shareholders' equity in CHF million	936.9	994.2	957.4
Core capital in CHF million	938.5	976.6	927.4
Tier 1 ratio	27.1%	25.7%	22.6%
Liquidity coverage ratio (LCR)	109.8%	161.0%	124.4%
Leverage ratio ¹	7.8%	7.5%	7.1%
Loan-to-deposit ratio ²	52.2%	52.2%	52.3%
Non-performing loans ³	0.9%	1.1%	1.0%

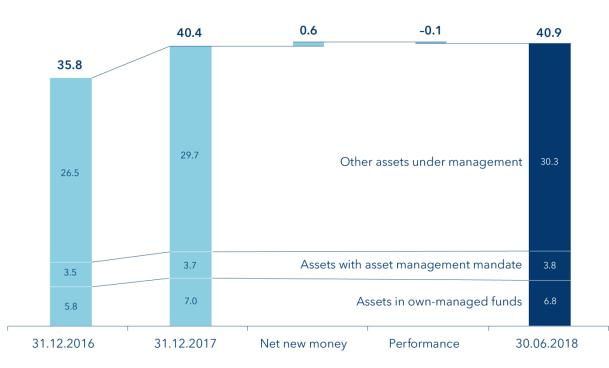
¹ Ratio of allocable shareholders' equity to balance sheet total. ² Ratio of client loans to client deposits.

³ Ratio of non-performing loans to client loans.



Client assets under management

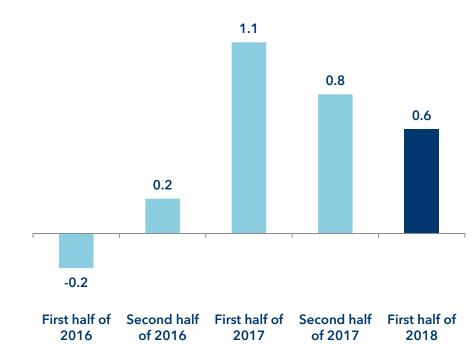
Increase in client assets under management (in CHF billion)



- Positive increase of 1.5% in net new money for the first six months
- The market performance was by contrast slightly negative
- Client assets under management increased by 1.3%



Net new money (in CHF billion)



- We have continually generated a positive inflow of net new money since second semester 2016.
- The recruitment of new client advisors shows positive success.
- A good inflow of net new money among existing clients was registered.
- All segments have generated a positive inflow of net new money.





Segment overview as of 30 June 2018

	Client Business Liechtenstein	Client Business International	Corporate Center	Group
Business volume in CHF ¹	31.0 billion	15.6 billion	-	46.6 billion
Net new money in CHF	0.3 billion	0.3 billion	-	0.6 billion
Pre-tax net income in CHF	54.5 million	4.7 million	-26.8 million	32.4 million
Gross margin in basis points ²	62	58	-	-
Headcount in FTEs	184	278	366	828

¹ Client assets under management and client loans.

²Operating income divided by average business volume.





Summary

Growth in line with strategy

- Client advisor recruitment campaign
- Net new money

Good operative performance

- Increase in operating income
- Further development of front-office activities and strengthening of the back office

Secure and stable Bank

- High level of liquid assets
- Solid equity and strong tier 1 ratio
- Excellent Standard & Poor's rating



Outlook

Alfred W. Moeckli · Chief Executive Officer



Carrying momentum into the second half

- Groundwork laid for further growth
- Continuation of "Relationship Manager Hiring" programme
- Growing importance of the Asia business
- Further development of digital services and our online products and services
- Expansion of "Investment Solutions" products and services





Questions & answers



Invitation for lunch



Disclaimer

Although the utmost care has been taken in producing this document, we cannot warrant that the information it contains is complete, up-to-date or correct. The contents of this document are provided solely for information purposes and should not be construed as an offer, an invitation to make an offer or a public advertisement inviting participation in transactions involving specific financial instruments or the take-up of specific services.

In particular, this document does not constitute investment advice and does not take any account of the personal or future investment objectives, financial or fiscal circumstances or other special requirements of any individual investor. Similarly, depending on the individual investor's nationality or country of residence, legal restrictions may apply as to transactions involving specific financial instruments or the take-up of specific services. Consequently, investors should seek advice from their client advisor before making an investment decision or taking up financial services.

The value of and earnings generated by financial instruments can rise or fall. There is a risk that investors will not recoup their original investment. Past performance is no reliable indication of future results. Any financial instrument may involve the following risks (this list should not be regarded as exhaustive): issuer (creditworthiness) risk, market risk, credit risk, liquidity risk, interest rate risk, currency risk, economic risk and political risk. More information on these risks is given in the brochure "Risks in Securities Trading" published by the Liechtenstein Bankers' Association and available at www.bankenverband.li.

We cannot accept liability for any damage or losses allegedly incurred on the basis of information contained in this document. The contents of this document are protected by copyright, and any utilization other than private use requires our prior consent.

© VP Bank Ltd Aeulestrasse 6 · 9490 Vaduz · Liechtenstein · T +423 235 66 55 · F +423 235 65 00 info@vpbank.com · www.vpbank.com · VAT No. 51.263 · Reg. No. FL-0001.007.080-0

